

Emergency Evacuation Plan and Implementation Guidelines

The Pennsylvania State University

MATEER

Table of Contents

Introduction

Implementation Guidelines and Instructions

Evacuation Plan

Section I: Building and Personnel Information

Section II: Emergency Phone Numbers

Section III: Purpose and Objectives

Section IV: General Guidelines

Section V: Responsibilities of Building/Department Emergency Coordinator and Safety

Monitors

Section VI: Alerting or Signaling Building Occupants in Case of Fire or Other

Emergency

Section VII: Evacuation Procedures for Building Occupants

Section VIII: Disabled Occupants

Section IX: Critical Operations Shutdown

Section X: Accountability Procedures for Emergency Evacuation

Section XI: Rescue and Medical Duties **Section XII**: Training and Communications

Appendix I:

- 1. Critical Operations Shut Down Procedures and Personnel Assigned These Responsibilities
- 2. Work Unit Employee Lists
- 3. Listing of Individuals Requiring Evacuation Assistance

Appendix II:

Building Evacuation Floor Plan

Appendix III:

Evacuation Quick Reference Card

Introduction

Penn State University's Emergency Evacuation Plan has been designed to assist facility personnel in the creation of a system for protection of life and property in the event of a fire, explosion, spill or other emergency requiring building evacuation. This plan is designed as a template for customization and may be used by work units who are required by regulations to have such a plan. It is recommended that all university buildings that are normally occupied have an Emergency Evacuation Plan. **Note that the bracketed bold parts of the plan need to be customized.**

Implementation Guidelines and Instructions

In coordination with the unit Safety Officer, the Budget Executives and Budget Administrators shall designate a Building/Department Emergency Coordinator and Alternate Building/Department Emergency Coordinator for the facility.

The Building/Department Emergency Coordinator, in coordination with the unit safety officer shall:

- Customize the text and appendices of the plan to your facility.
- Be responsible for plan custody, storage and annual review and update.
- Ensure that training is provided for all building occupants.

The alternate Building/Department Emergency Coordinator must be prepared to assume all the duties of the Building/Department Emergency Coordinator in the event he/she in unavailable.

The specific instructions below are provided to assist in the completion of the following sections of this plan. (Sections of this plan that are self-explanatory are not listed below.)

EHS will provide training in overall plan development. Contact Steve Triebold at 814-865-6391 or via e-mail at sgt4@psu.edu, if you have any questions concerning the plan or would like assistance.

Section I - Building and Personnel Information

- For the building name, include the University-assigned name, and the common use name, if different.
- List all department(s) included in this building and plan.
- Designate Safety Monitors for specific work areas in the facility. Consideration on the appropriate number of safety monitors shall be based on employee numbers and area configuration. As an example, separate Safety Monitors may be appropriate for each floor of a building.

• Include the name of the work unit safety officer(s), and alternate(s). Refer to the following URL for a list of Safety Officers.

http://www.ehs.psu.edu/help/univ safety council.cfm

- Refer to instructions for Appendix II on how to select the Designated Meeting Site(s) and the Assisted Evacuation Staging Area(s).
- Specify location(s) where this Plan will be maintained for access to employees. This may include physical locations as well as electronic sites.

Section VI – Alerting or Signaling Building Occupants in Case of Fire or Other Emergency

• The type of evacuation alarm used within your facility may vary. You will need to identify the type(s) used, as examples, bells, horns, strobes or voice. Contact your Facilities Coordinator or EHS (814-865-6391) for help in determining the type of alarm.

Section VIII – Disabled Occupants

- Review University Safety Policy SY02 to determine participation in the program for individuals requiring assistance during an evacuation.
- Complete the Listing of Individuals Requiring Evacuation Assistance in Appendix I.

Section IX – Critical Operations Shutdown

- Review your operations to determine which critical operating systems may require continuing attention or shutdown during an evacuation or other emergency condition. Certain equipment and processes must be shutdown in stages or over time. Examples of this might be laboratory experiments, processes or equipment that if left unattended would create an additional hazard (such as fryers), etc. In addition, certain equipment or facilities (such as safes) may need to be secured prior to evacuating. Develop a procedure to ensure that requisite actions are taken during an emergency to prevent additional hazards/worsening conditions or to maintain proper security. Ensure that you have designated personnel to address these issues, provided them with the procedure, and trained them in its use.
- Complete the Critical Operations Shut Down Procedures and Personnel Assigned these Responsibilities in Appendix I.

Section X: Accountability Procedures for Emergency Evacuation

 Provide a listing of employees assigned to the work unit or building implementing this plan, included in Appendix I. This listing is used to account for employees evacuating the building and should be divided by each Safety Monitor's area of coverage.

Appendix II – Building Evacuation Floor Plan


To prepare a Building Evacuation Floor Plan:

- Obtain floor plan(s) of building from the Building Facility Coordinator to use as a base plan. Building floor plans can be downloaded from the OPP FIS website https://www.facilities.psu.edu/FISWebSite/index.jsp
- Note on the floor plan:
 - o Primary and secondary routes of exit
 - Identify the two closest exits to the work area
 - Clearly mark these routes
 - Designated Meeting Site
 - This should be a safe location outside of the building that is away from building exits, entrances and areas where emergency response vehicles may travel. The site should be a location that emergency responders can easily locate.
 - Exit locations
 - o Fire alarm pull station locations
 - o Portable fire extinguisher locations
 - Automated External Defibrillator (AED) location
 - Assisted Evacuation Staging Areas for disabled Occupants
 - These are areas within the building for use in assisting with the evacuation of disabled occupants. Stairway floor landings should be used for this purpose if the landing is large enough for a wheel chair and still allow the use of stairs by other occupants. If stairway landings cannot be used, a location close to the stairway which has a window and phone should be used.

- Note on the floor plan where each map is intended to be mounted. This is a critical step in assuring proper orientation of map graphics.
- Submit marked-up floor plan to EH&S for review. Once approved, a final map
 can be created and installed. To insure that legibility and location objectives are
 met, the approved draft evacuation floor plan will be converted to a standardized
 graphic format and wall mount. The Division of Campus Planning and Design in
 the Office of Physical Plant is responsible for creating and fabricating the maps.
- Copies of the completed maps will be sent to Building Emergency Coordinators and Safety Officers for inclusion in the written Building Evacuation Plan.

Format and Location Guidelines

Example below illustrates format of a typical Building Evacuation Floor Plan. Draft plan prepared by Unit safety representatives will be converted to this format and a wall mountable final product will be produced. Wall mounted maps should be located on all floors in corridors and areas where exits are not readily visible as well as elevator lobbies.



The Pennsylvania State University Emergency Evacuation Plan

Section I: Building and Personnel Information

Building Name: **MATEER**

Department Name(s): School of Hospitality Management

Position	Name	Area of Responsibility	Phone	Office	
			Office/Cell	Address	
Building/Department	Michelle Ilgen	Mateer	863-7918	201A Mateer	
Emergency					
Coordinator					
Alternate	Lanora Holler	Mateer	865-8426	201 Mateer	
Building/Department					
Emergency					
Coordinator					
Unit Safety Officer	Marianne Kuhns	CHHD	865-1426	341 HHD	
Unit Alternate Safety	Jamie Shade	СННО	867-4853	338 HHD	
Officer					
Safety Monitors	Lanora Holler	2 nd floor	865-8426	201 Mateer	
2 per floor	Brenda Oberlin	2 nd floor	867-2170	201K Mateer	
1 st floor	Amanda Davis	1 st floor (2 rooms in basement)	863-0840	201D Mateer	
	Michelle Ilgen	1 st floor (2 rooms in basement)	863-7918	201AMateer	
Café Laura Primary	Scott King	Café Laura	865-7441	104 Mateer	
Alternate	George Ruth	Café Laura	863-0566	233 Mateer	
Research Kitchen -	Peter Bordi	Research Kitchen, Center for Food	863-3579	124 Mateer	
Primary		Innovation (CFI)/Sensory Lab			
Research Kitchen -	Devon Bordi	Research Kitchen/Sensory Lab/ CFI	863-3588	123 Mateer	
Alternate				Sensory Lab	

Designated Meeting Site(s) for Building are: **Grassy Area across Street in front of Parking Deck between entrance and exit.**

Designated Assisted Evacuation Staging Areas for the Building are: <u>In the basement stairwell next to room 1 Student Lounge/Computer Lab. Second floor in the stairwell next to room 225.</u>

Copies of this Evacuation Plan are kept in the following locations: Offices: Front Desk (201), Brenda Oberlin (201K), Lanora Holler (201), Michelle Ilgen(201A)					
Jamie Shade	09/15/2015				
Signature of Plan Preparer	Date Prepared				
~					

Section II: Emergency Phone Numbers

EMERGENCY (Police-Fire-Ambulance) 911

University Police 814-863-1111

University Health Services 814-865-6556

Environmental Health and Safety (814) 865-6391

Physical Plant Work Reception Center 814-865-4731

Section III: Purpose and Objectives

Potential emergencies such as fire, explosion, spill, chemical releases and all other emergencies may require employees to evacuate the building. An Emergency Evacuation Plan and adequate occupant familiarity with a building minimize threats to life and property. This Emergency Evacuation Plan is intended to communicate the policies and procedures for employees to follow in an emergency situation. This written plan should be made available, upon request, to employees and their designated representatives by the Building/Department Emergency Coordinator or the Unit Safety Officer for the building.

Section IV: General Guidelines

The following guidelines apply to this Emergency Evacuation Plan:

- Stairwells are the primary means for evacuation. Elevators are to be used only when authorized by a fire or police officer.
- No employee is permitted to re-enter the building until advised by the Fire Department, PSU Police or EHS Representative.
- This Emergency Evacuation Plan will be coordinated with efforts in multiple-use buildings. Mutually beneficial agreements can be reached regarding Designated Meeting Sites and shelter in the event of inclement weather.

Section V: Responsibilities of Safety Officer, Building/Department Emergency Coordinator and Safety Monitors

The Unit Safety Officer is responsible for:

- 1. Annually insure plans are reviewed and updated as needed.
- 2. Provide written confirmation to EH&S that plans have been updated and in compliance with all requirements.
- 3. Appoint Building / Department Emergency Coordinators in coordination with Administrative Unit Leaders.
- 4. Designate Safety Monitors and in coordination with Building / Department Emergency Coordinators,

The Building/Department Emergency Coordinator is responsible for:

- 1. In conjunction with the unit Safety Officer, designating Safety Monitors and alternate Safety Monitors for specific work areas in the facility.
- 2. Overseeing the development, communication, implementation and maintenance of the Emergency Evacuation Plan.
- 3. Ensuring that floor plans and route evacuation maps are posted.
- 4. Ensuring the training of building occupants, Safety Monitors, and Critical Operations Personnel, and notifying all personnel of changes to the plan.
- 5. Maintaining up to date lists of building occupants for each Safety Monitor's area of coverage, Critical Operations Personnel, Listing of Individuals requiring Evacuation Assistance and any other personnel with assigned duties under this plan. Lists are included in Appendix I.
- 6. In the event of a fire or other emergency, relaying applicable information to emergency personnel, occupants and Safety Monitors.

The Safety Monitors are responsible for:

- 1. Familiarizing personnel with emergency procedures.
- 2. Acting as liaison between management and their work area.
- 3. Knowing where their Designated Meeting Site is and for communicating this information to occupants.
- 4. Ensuring that disabled persons and visitors are assisted in evacuating the building or moved to a predetermined staging area (Assisted Evacuation Staging Area).
- 5. Performing responsibilities to ensure that all persons are accounted for during an evacuation as identified in Section X.
- 6. Evaluating and reporting problems to the Building/Department Emergency Coordinator after an emergency event.
- 7. Posting the "Building Evacuation Floor Plan" (Appendix II) in their work areas, communicating plan to occupants, and updating the plan annually.

Section VI: Alerting or Signaling Building Occupants in Case of Fire or Other Emergency

- In case of a fire, employees should actuate the nearest fire alarm pull station and/or make a telephone call to 911. The locations of the fire alarm pull stations are noted on the Building Evacuation Floor Plans in Appendix II. The Klaxon Buzzer and Flashing Stobe alarm alerts building occupants of the need for evacuation and sends a signal to the PSU Police Dispatch Center that there is an alarm condition in the building.
- 2. It may be necessary to activate additional fire alarm pull stations, or verbally announce the alarm, if people are still in the building and the alarm has stopped sounding, or if the alarm does not sound. This should be done while exiting the building.
- 3. Persons discovering a **fire, smoky condition, or explosion** should pull the nearest fire alarm pull station. Any pertinent fire or rescue information should be conveyed to 911. All emergency telephone numbers are listed at the beginning of this Emergency Evacuation Plan.
- 4. To report all emergencies, employees should call 911. State you name, your location, and the nature of the call. Speak slowly and clearly. Wait for the dispatcher to hang up first. On occasion the dispatcher may need additional information or may provide you with additional instructions. Make this call from a safe location.

Section VII: Evacuation Procedures for Building Occupants

- 1. When the fire alarm sounds, occupants should ensure that nearby personnel are aware of the emergency, quickly shutdown operating equipment (e.g., compressed gas cylinders), close doors (DO NOT LOCK) and exit the building using the established evacuation routes.
- 2. Occupants shall assist visitors, students and others who are not familiar with the plan to safely evacuate.
- 3. If you have been identified as having responsibility for Critical Operations Shutdown, refer to Section IX.
- 4. All occupants should proceed to their Designated Meeting Site and await further instructions from their Safety Monitor.
- 5. All personnel should know where primary and alternate exits are located, and be familiar with the various evacuation routes available. Floor plans with escape routes, alternate escape routes, exit locations and Designated Meeting Sites are located in Appendix II and are posted in the building.
- 6. Building occupants must NOT use elevators as an escape route in the event of a fire.

Notes and Precautions:

- Portable fire extinguishers can be used for small fires. However, an immediate readiness to evacuate is essential.
- Never enter a room that is smoke filled.
- Before opening doors check to ensure it is not hot to the touch. If hot do not open. If warm open slowly to check room / hallway conditions.

Section VIII: Disabled Occupants

Employees requiring assistance upon exiting are listed in Appendix I however there may be disabled visitors in the building that also require assistance. The Safety Monitor must identify individuals needing assistance, attempt to locate individuals to assist in the evacuation or in relocating to the Assisted Evacuation Staging Areas, and notify the emergency response personnel of the person's location. Transporting of disabled individuals up or down stairwells should be avoided until emergency response personnel have arrived. Unless imminent life-threatening conditions exist in the immediate area occupied by a non-ambulatory or disabled person, relocation of the individual should be limited to a safe area on the same floor, in close proximity to an evacuation stairwell. Within the room there should be provided a flashlight, towel for hanging out window or bright colored marker to mark windows that cannot be opened.

Penn State University Safety Policy SY02 "Handicapped Identification Decals for Individuals Requesting Assistance" is a voluntary procedure to provide visual identification of an employees work area for emergency responders and to provide PSU Police with information for prompt evacuation assistance.

Section IX: Critical Operations Shutdown

Critical Operation Shutdown: Critical operations, including equipment that must be shut off and persons designated to complete these actions are identified in Appendix I. Procedures for rapid shutdown should be predetermined for life safety and loss control purposes, as well as ensuring complete evacuations in a timely manner. Individuals should never jeopardize their own health and safety to complete the Critical Operations Shutdown.

Section X: Accountability Procedures for Emergency Evacuation

Once each evacuated group of employees has reached their Designated Meeting Site, each Safety Monitor shall:

1. Take head count of his or her group using the building occupant list for those employees in their area of coverage

- 2. Assume the role of department contact to answer questions
- 3. Instruct personnel to remain in area until further notice
- 4. Report status to Building/Department Emergency Coordinator or Incident Commander including persons who are located in the Assisted Evacuation Staging Area or have remained behind for Critical Operations Shutdown.

Section XI: Rescue and Medical Duties

The Fire Department and University Police will conduct all rescue and medical duties and/or will coordinate with Emergency Medical Services.

Section XII: Training and Communications

The Building/Department Emergency Coordinator is responsible to ensure that all personnel are trained in safe evacuation procedures. Refresher training is required whenever the employee's responsibilities or designated actions under the plan change, and whenever the plan itself is changed.

The training shall include:

- The plan's purpose,
- Preferred means of reporting fires and other emergencies,
- The type of building alarm system,
- Emergency evacuation procedures and route assignments, including procedures for those unable to evacuate themselves,
- Procedures to be followed by employees who remain to control Critical Operations Shutdown before they evacuate,
- Procedures to account for all employees after emergency evacuation has been completed, and
- Who performs rescue and medical duties
- The training shall include use of the floor plans and evacuation routes given in Appendix II of the Emergency Evacuation Plan.

Training on the Emergency Evacuation Plan can be performed during events such as work unit new employee orientation, employee briefings, discussions at faculty/staff meetings, internal work unit newsletters and emails, etc.

It is suggested that drills be conducted annually. EHS is available to assist with tools for training building occupants in the Emergency Evacuation Plan as well as evacuation drills.

Work units may also choose to provide Evacuation Quick Reference Cards for employees. These cards provide essential information on emergency contacts and designated meeting sites. A sample card is provided in Appendix III and can be customized as needed.

Appendix I

1. Critical Operations Shut Down Procedures and Personnel Assigned These Responsibilities

Provide the following information:

- Critical Operation turn off stoves, ovens, fryers in Café Laura
- Required Shutdown
- Name Scott King, Primary
- Job Title-Manager Café Laura
- Work Area Café Laura
- Critical Operation turn off stoves, ovens, fryers in Café Laura
- Required Shutdown
- Name Alternate George Ruth
- Job Title- Foods Instructor for Café Laura
- Work Area Café Laura
- Critical Operation- Research Kitchen and Sensory Lab
- Required Shutdown
- Name Peter Bordi, Primary
- Job Title-Center for Food Innovation (CFI) Director
- Work Area Research Kitchen and Sensory Lab
- Critical Operation Research Kitchen and Sensory Lab
- Required Shutdown
- Name Devon Bordi, Alternate
- Job Title-Research Technician, CFI
- Work Area Research Kitchen/Sensory Lab

2. Work Unit Employee Lists - see attached list

Provide the following information for each Safety Monitor: - attach updated phone list

- Occupant Name Brenda Oberlin
- Work Area 2nd Floor

- Occupant Name Lanora Holler
 Work Area 2nd Floor
- Occupant Name Michelle Ilgen
- Work Area 1st Floor and Basement
- Occupant Name Amanda Davis
- Work Area-1st Floor and Basement

Fall 15 Condensed SHM Faculty and Staff **Information SHM FAX NUMBER 814-863-4257**

3. Listing of Individuals Requiring Evacuation Assistance: need name and their needs – N/A

Provide the following information:

- Name
- Work Area
- Special Needs/Concerns

SCHOOL OF HOSPITALITY MANAGEMENT **Faculty and Staff Directory**

Name	Office Phone	Office Address	Email	Title
Ahlgren,	814-	223	MBA13@PSU	Teaching Assistant
Mike, Ph.D.	863-	Mateer	.EDU	Professor
	8981			
Bartlett,	814-	201F	BARTB@PSU.	Associate Director,
Bart, Ph.D.	863-	Mateer	EDU	School of
	7443			Hospitality Mgmt
Black,	814-	201H	BAB180@PSU	Director of Industry
Brian, B.S.	865-	Mateer	.EDU	and Alumni
	6728			Relations
Bordi,	814-	123 Mateer	DMB447@PS	Research
Devon	863-		U.EDU	Technologist,
	3588			Center for Food
				Innovation
Bordi,	814-	124	PLBJR@PSU.E	Associate Professor,
Peter, Ph.D.	863-	Mateer	DU	Director of the
	3579			Center for Food
				Innovation

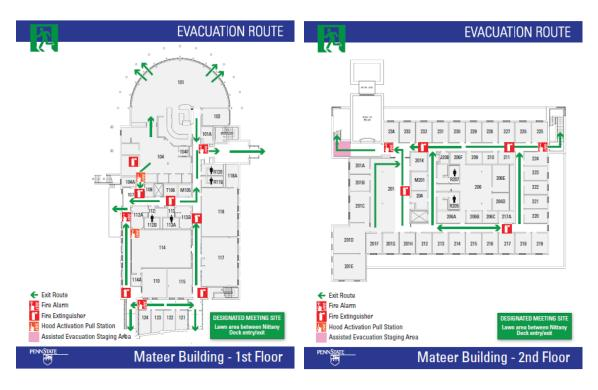
Cliette, Brian, M.S.	814- 865- 1204	217A Mateer	BAC45@PSU. EDU	Instructor
Cranage, David, Ph.D.	814- 863- 0296	218 Mateer	DAC2@PSU.E DU	Associate Professor
Davis, Mandee	814- 863- 0840	201D Mateer	ACS5022@PS U.EDU	Assistant to the Director
Egan, Beth, M.Ed.	814- 863- 7539	214 Mateer	BETHEGAN@P SU.EDU	Instructor
Golas, Jacqueline, B.S.	814- 865- 1854	201G Mateer	JJK146@PSU. EDU	Special Events Coordinator
Heim, Jeff, M.H.R.I.M.	814- 865- 7990	230 Mateer	JVH4@PSU.E DU	Senior Instructor, Internship Coordinator
Hibbler, Rosemarie, M.Ed.	814- 863- 1448	229 Mateer	RQH7@PSU.E DU	Coordinator for Career Placement and Advising
Holler, Lanora	814- 865- 8426	201 Mateer	KLH3@PSU.E DU	Graduate Program Coordinator/Compu ter Liaison
Ilgen, Michelle	814- 863- 7918	201A Mateer	MLG4@PSU. EDU	Office Manager
Jackson, Ruth Ann, M.B.A	814- 863- 5437	225 Mateer	RAL10@PSU. EDU	Director/Hospitality Leadership Institute, Instructor
King, Scott	814- 865- 7441	HFS 104A Mateer	SDK1@PSU.E DU	General Manager, Café Laura
Lawson, Mitchell, M.B.A.	814- 867- 3822	234 Mateer	MTL15@PSU. EDU	Instructor
Lee, Seoki, Ph.D.	814- 863- 7442	217 Mateer	SZL120@PSU .EDU	Associate Professor, Honors Advisor
Leitzell, Duane	814-	220	DDL107@PSU .EDU LRM22@PSU.	Instructor Assistant Professor
Martinez,	014-	ZZU	LNI1ZZWF3U.	A331310111 F101E3301

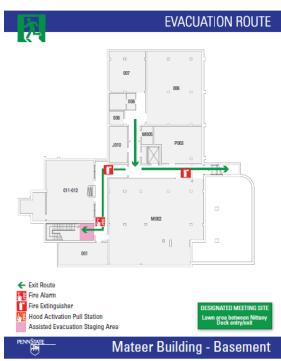
	0.60	T	Lebu	
Larry, Ph.D.	863- 0248	Mateer	EDU	
Mattila, Anna, Ph.D.	814- 863-	224 Mateer	ASM6@PSU.E DU	Marriott Professor, Professor-in-Charge
	5757			of Graduate
Mount,	814-	227	DMOUNT@PS	Program Associate Professor
Daniel, D.B.A.	863- 2675	Mateer	U.EDU	
Noone,	814-	215		
Breffni,	865-	Mateer	BMN2@PSU.	Associate
Ph.D.	7128		EDU	Professor
Nyheim,	814-	226	PDN1@PSU.E	Teaching Assistant
Peter, Ph.D.	865- 9012	Mateer	DU	Professor
Oberlin,	814-	201K	BLC20@psu.e	Undergraduate
Brenda	867-	Mateer	<u>du</u>	Program Specialist
	2170			
O'Neill,	814-	213	JWO3@PSU.E	Professor, Director
John, Ph.D.	863-	Mateer	DU	of the Center for
	8984			Hospitality Real
Oundri	814-	201E	DLO3@DCLLE	Estate Strategy
Quadri- Felitti,	863-	Mateer	DLQ3@PSU.E DU	Director
Donna,	0081	Mateel	00	
Ph.D.	0001			
Quinn,	814-	213	MPQ1@PSU.E	Instructor
Mike, Ph.D.	863-	Mateer	DU	
,	4847			
Rachau,	814-	212	DQR5@PSU.E	Academic Advisor
David,	865-	Mateer	DU	
M.Ed.	7033			
Ranjeva,	814-	232	JUR23@PSU.E	Instructor
J.P., M.B.A.	863-	Mateer	DU	
	3370			
Regopoulos,	814-	221	PCR11@PSU.	Instructor
Peter,	867-	Mateer	<u>EDU</u>	
M.B.A.	2298	222	CDD10@DCU	Canian In about
Ruth,	814-	233 Mataon	GBR10@PSU.	Senior Instructor
George,	863-	Mateer	EDU	
M.S.	0566 814-	216	AUS22@PSU.	Associate Professor
Sharma, Amit, Ph.D.	865-	Mateer	EDU	ASSOCIATE PLOTESSOL
AIIIIC, FII.D.	0126	ייומנככו	<u> </u>	
Snyder, Kim	814-	Sensory	KAC104@PSU	Research

	863- 3588	123 Mateer	.EDU	Technologist, Center for Food Innovation
Tews, Michael, Ph.D.	814- 863- 7130	121 Mateer	MJT17@PSU. EDU	Assistant Professor
Van Hoof, Bert, Ph.D.	814- 863- 0009	219 Mateer	HBV1@PSU.E DU	Professor
Verbeeten, Marja, Ed.D.	814- 865- 6673	222 Mateer	MJV13@PSU .EDU	Teaching Associate Professor
Wakemen, Jennifer, M.S.	610- 396- 6123	Berks	JVP5@psu.ed u	Director of Academic Affairs, Berks Campus
Yersin, Peter, M.B.A.	814- 863- 8993	231 Mateer	PMY2@PSU.E DU	Senior Instructor
Zimmerman , Michael	814- 863- 6665	201B Mateer	MRZ3@PSU.E DU_	Financial/Accountin g Assistant

Appendix II

Building Evacuation Floor Plan





Appendix III

Evacuation Quick Reference Card

(Sample)

Emergency Contacts:

911 (Police- Fire – Ambulance) University Police: 863-1111

Environmental Health and Safety: 865-6391 OPP Work Reception Center: 865-4731

Evacuation Contacts:

Bldg / Dept Emergency Coordinator: _Michelle Ilgen Alternate Lanora

Holler

Safety Monitors:_Brenda Oberlin,

Lanora Holler, Amanda Davis, Michelle

Ilgen

Critical Operations

Café Laura – Scott King Primary and George Ruth Alternate

Research Kitchen/CFI – Peter Bordi Primary

Devon Bordi, Alternate

Work Unit Name - School of Hospitality Mgt.

Evacuation Quick Reference

- Quickly exit in a calm manner.
- Close doors **Do Not** lock
- Assist visitors to evacuate
- Do Not use elevators
- Report to designated meeting site
- **Do Not** reenter the building until advised by emergency personnel or safety monitor

Building Name designated meeting site:

Mateer -Grassy Area across street NLI garage

Original Document - Sept 2007

Edit – October 2008 (Assisted Evacuation Staging Area)

Edit – May 2010 (Additional Evac. Map Example)

(You are Here Sticker)

Edit – Dec 2010 Revised Evacuation Map

Edit - Jan 2013 SO Roles, Appendix II, Plan Preparation